FARMER RITA'S FIELD NOTES

Manatee County Agricultural Museum

"SUMMER READING CHALLENGE"

Plant yourself in a good book



Read Write Repeat

FOR KIDS

Farmer Rita's Field Notes! Help Farmer Rita finish her field notes by the end of summer to win a prize!


Fun Fact: Farmers take detailed notes called <u>field notes</u> about their <u>crops</u>, or plants grown for food. They write down their <u>observations</u>, or what they notice, about each crop. This helps farmers keep track of how each crop is growing and helps identify any problems they need to solve.

How To:

- Read <u>ONE</u> book from each page and check it off.
- Complete the "Field Notes" section at the bottom of each page.
- Turn in your completed booklet to the Ag Museum by August 16th, 2025 to receive a prize!

<u>Note</u>: All books can be found in the Manatee County Public Library System AND as read-aloud videos on YouTube.

Planting My Seeds







<u>The Tiny Seed</u> By: Eric Carle

Field Notes #1

What is one way seeds are spread?

Name an animal that likes to eat seeds.

Add some seeds to the drawing below.



Watering My Sprouts



<u>Sprout Branches Out</u> By: Jessika Von Innerebner



<u>Garden Time</u> By: Jill McDonald





Field Notes #2

A storm is brewing! Draw a rain shower to help your sprouts grow tall and strong.

What's another way you can water your sprouts?

Composting My Scraps



<u>Compost Stew</u> By: Mary McKenna Siddals



<u>Garbage Helps Our</u> <u>Garden Grow</u> By: Linda Glaser


Field Notes #3

Circle the items below that <u>can</u> be composted.



Weeding My Veggie Garden

Did you know? A weed is a wild plant growing where it is not wanted. Weeds can grow very fast and tall. They take water and nutrients from the soil and block smaller plants from the sun. Farmers pull weeds so their plants have enough water, nutrients, sunlight, and space to grow.



<u>No Nibbling!</u> By: Beth Ferry

NEEDS Find G NA


<u>Weeds Find A Way</u> By: Cindy Jenson-Elliot

Field Notes #4

Name one type of weed mentioned in your book.

Find a weed outside and draw it in the box above.

Listening to My Beehives



<u>Bee Dance</u> By: Rick Chrustowski



<u>The Honeybee</u> By: Kirsten Hall

Field Notes #5

Trace the waggle dance below to help the bees communicate!

Image Source: Arizona State University

Tending to My Tomatoes

JU



<u>Tomatoes for Neela</u> By: Padma Lakshmi



Bear & Bunny Grow Tomatoes By: Bruce Koscielniak

Field Notes #6

Where do tomatoes grow?

A) On a vine

B) On a tree

C) Underground



Did you know? Tomatoes are Manatee County's top crop! That means we grow more tomatoes than any other fruit or vegetable!

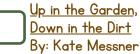
Testing My Soil

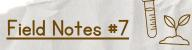
Did you know? Farmers test their soil to see what nutrients are in it and what nutrients are missing. Just like us, **plants need certain nutrients to grow healthy and strong**. Instead of getting nutrients from food like we do, plants absorb their nutrients from the soil they are grown in.

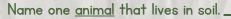












Name one <u>plant</u> that grows in soil.

Harvesting My Crops







<u>Strega Nona's Harvest</u> By: Tomie DePaola


Field Notes #8

Draw plants to fill your harvest baskets. Add TWO fruits or vegetables you read about.



Bonus Books!

Can't get enough farming fun? Here are some more books to explore!




<u>Plants Feed Me</u> By: Lizzy Rockwell



<u>The Bee Book</u> By: Charlotte Milner



<u>Seeds, Bees,</u> <u>Butterflies, and More!</u> By: Carole Gerber



<u>What's Inside A Flower?</u> By: Rachel Ignotofsky



1015 6th St W, Palmetto, FL 34221 www.ManateeCountyAgMuseum.com

